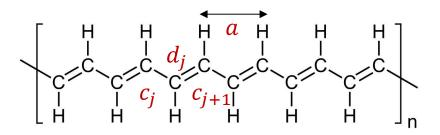
Su-Schrieffer-Heeger model of polyacetylene



$$H = \sum_{j=1}^{N} t_{-} \left(c_{j}^{\dagger} d_{j} + h.c. \right) + \sum_{j=1}^{N} t_{-} \left(c_{j}^{\dagger} d_{j} + h.c. \right)$$

+
$$\sum_{j=1}^{1} t_+ \left(c_{j+1}^{\dagger} d_j + h.c. \right)$$

$$\begin{cases} c_j = \frac{1}{\sqrt{N}} \sum_k e^{ijak} c_k \\ d_j = \frac{1}{\sqrt{N}} \sum_k e^{ijak} d_k \end{cases}$$

(Phys Rev Lett 1979)



Wu Pei Su Bob Schrieffer Alan Heeger

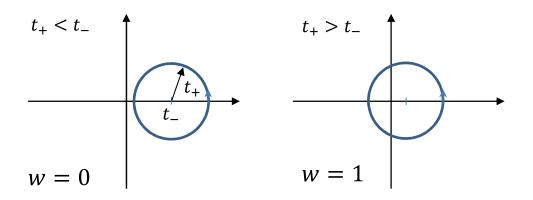
$$\Rightarrow H = \sum_{k} (c_{k}^{\dagger}, d_{k}^{\dagger}) \begin{pmatrix} 0 & t_{-} + t_{+}e^{-iak} \\ t_{-} + t_{+}e^{+iak} & 0 \end{pmatrix} \begin{pmatrix} c_{k} \\ d_{k} \end{pmatrix}$$
$$= \sum_{k} (c_{k}^{\dagger}, d_{k}^{\dagger}) \mathsf{H}(k) \begin{pmatrix} c_{k} \\ d_{k} \end{pmatrix}.$$

$$\mathbf{H}(k) = \mathbf{h}(k) \cdot \boldsymbol{\sigma} \qquad \mathbf{h}(k) = (t_{-} + t_{+} \cos ka, t_{+} \sin ka, \mathbf{0})$$

 $\implies \varepsilon_{\pm} = \pm \sqrt{\{(t_- + t_+ \cos ka)^2 + (t_+ \sin ka)^2\}} \quad \text{It's gapped when } t_+ \neq t_-$

• Winding number

3

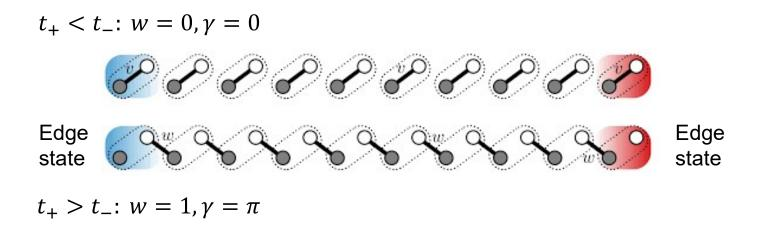


Note: $w = \frac{1}{2\pi} \int_{BZ} dk \ \frac{1}{h^2} \hat{\mathbf{z}} \cdot \mathbf{h} \times \frac{d\mathbf{h}}{dk}$

• 1D Berry phase, aka Zak phase (Phys Rev Lett 1989)

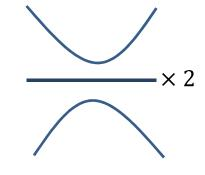
$$\begin{split} \gamma &= \int_{-\pi}^{\pi} dk \ A(k) \qquad A(k) = i \langle u(k) | \frac{d}{dk} | u(k) \rangle \\ \\ \mathsf{HW} \ \mathsf{1} & \left\{ \begin{array}{l} \gamma &= 0 \quad \text{if} \ t_{+} < t_{-} \\ \gamma &= \pi \quad \text{if} \ t_{+} > t_{-} \end{array} \right. \end{split}$$

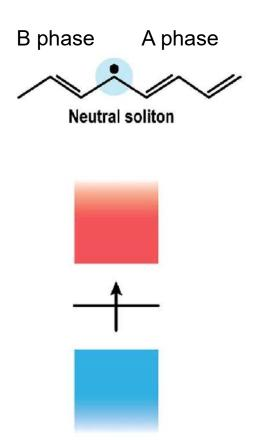
Bulk-edge correspondence



1. Edge states are located at zero energy

2. There is one electron per siteWhen an electron fills the right end, it has charge q/2,while the left end is -q/2 (w.r.t. to the trivial case)





Neutral soliton Charge : zero Spin :1/2

Localized state at the domain boundary

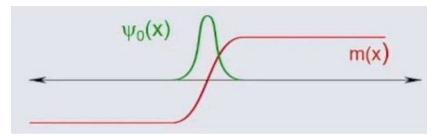
Low energy continuum theory : For small δt focus on low energy states with $k \sim \pi/a$

$$k \rightarrow \frac{\pi}{a} + q \; ; \; q \rightarrow -i\partial_x$$

$$H = -v_F \frac{\partial}{i\partial x} \sigma_y - m(x)\sigma_x$$

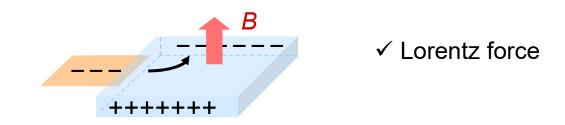
$$v_F = at_+, m(x) = 2\delta(x)$$

aka Jackiw-Rebbi model (1976)

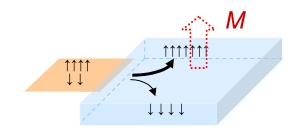


$$\psi_0(x) = e^{-\int_0^x m(x')dx'/v_F} \begin{pmatrix} a \\ b \end{pmatrix}$$

• classical Hall effect (E. Hall 1879)



• anomalous Hall effect (E. Hall, 1881)

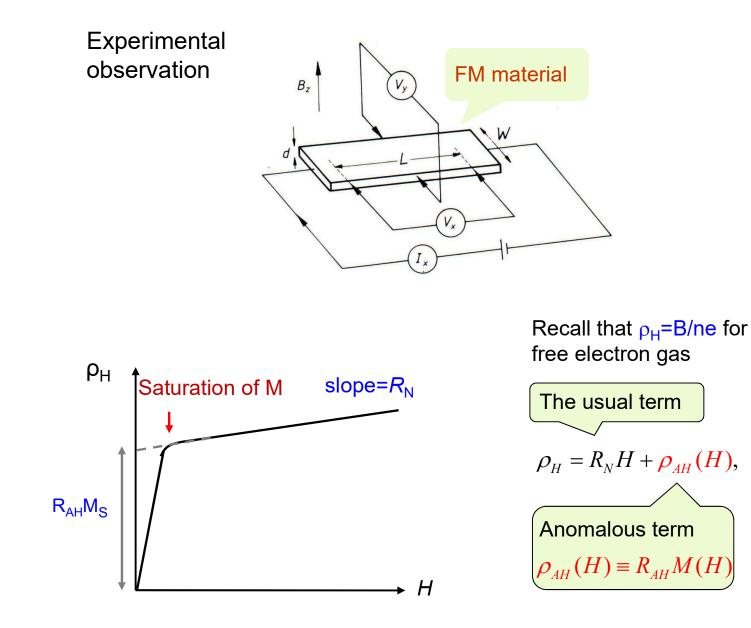


Ingredients:

- magnetization (majority spin)
- spin-orbit coupling

(to couple the *majority-spin* direction to transverse motion)

Note: An example that requires no magnetization is provided by Haldane's graphene model



Theory: Intrinsic mechanism (ideal lattice without impurity)

PHYSICAL REVIEW

VOLUME 95, NUMBER 5

SEPTEMBER 1, 1954

Hall Effect in Ferromagnetics*

ROBERT KARPLUS,[†] Department of Physics, University of California, Berkeley, California

AND

J. M. LUTTINGER, Department of Physics, University of Michigan, Ann Arbor, Michigan (Received May 21, 1954)

Both the unusually large magnitude and strong temperature dependence of the extraordinary Hall effect in ferromagnetic materials can be understood as effects of the spin-orbit interaction of polarized conduction electrons. It is shown that the interband matrix elements of the applied electric potential energy combine with the spin-orbit perturbation to give a current perpendicular to both the field and the magnetization. Since the net effect of the spin-orbit interaction is proportional to the extent to which the electron spins are aligned, this current is proportional to the magnetization. The magnitude of the Hall constant is equal to the square of the ordinary resistivity multiplied by functions that are not very sensitive to temperature and impurity content. The experimental results behave in such a way also.

- Linear response theory, with
- They find a transverse electron velocity (aka

Spin-orbit coupling

magnetization

anomalous velocity) that depends only on band

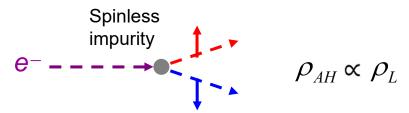
structure

• Gives correct order of magnitude of $\rho_{\rm H}$ for Fe, also explains $\rho_{AH} \propto \rho_L^2$

that's observed in some data

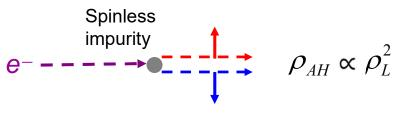
Theory: Extrinsic mechanisms (with impurities)

• Skew scattering (Smit,1955) \sim Mott scattering



Smit: K-L mechanism should be annihilated by the skew scatterings from impurities.

• Side jump (Berger, 1970)



Anomalous velocity due to electric field of impurity \sim anomalous velocity in K-L

In reality, it's not always clear which one is dominant.

 Hurd, *The Hall Effect in Metals and Alloys* (1972)
 "The difference of opinion between Luttinger and Smit seems never to have been entirely resolved."

30 years later:

• Crepieux and Bruno, PRB 2001

"It is now accepted that two mechanisms are responsible for the AHE: the skew scattering... and the side-jump..." However, entering the 21th century

Science 2001

Spin Chirality, Berry Phase, and Anomalous Hall Effect in a Frustrated Ferromagnet

Y. Taguchi,¹ Y. Oohara,² H. Yoshizawa,² N. Nagaosa,^{1,3} Y. Tokura^{1,3}

An electron hopping on non-coplanar spin sites with spin chirality obtains a complex phase factor (Berry phase) in its quantum mechanical amplitude that acts as an internal magnetic field and is predicted to manifest itself in the Hall

effect when it is | VOLUME 88, NUMBER 20

surement, neutro that the gigantic ferromagnet with the spin chirality tilting. Science 2003

The Anomalous Hall Effect and Magnetic Monopoles in Momentum Space

Zhong Fang,^{1,2*} Naoto Nagaosa,^{1,3,4} Kei S. Takahashi,⁵ Atsushi Asamitsu,^{1,6} Roland Mathieu,¹ Takeshi Ogasawara,³ Hiroyuki Yamada,³ Masashi Kawasaki,^{3,7} Yoshinori Tokura,^{1,3,4} Kiyoyuki Terakura⁸

PHYSICAL REVIEW LETTERS

20 May 2002

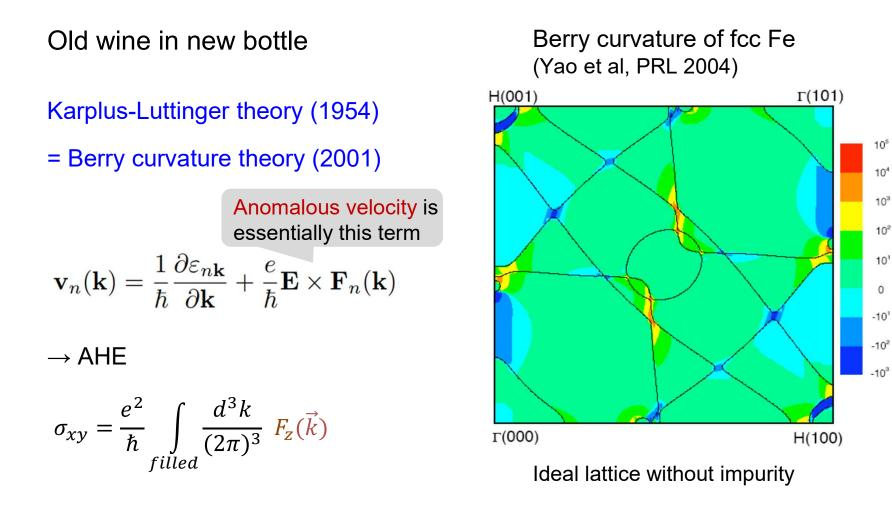
Anomalous Hall Effect in Ferromagnetic Semiconductors

T. Jungwirth,^{1,2} Qian Niu,¹ and A. H. MacDonald¹

¹Department of Physics, The University of Texas, Austin, Texas 78712 ²Institute of Physics ASCR, Cukrovarnická 10, 162 53 Praha 6, Czech Republic (Received 3 October 2001; published 6 May 2002)

We present a theory of the anomalous Hall effect in ferromagnetic (III, Mn)V semiconductors. Our theory relates the anomalous Hall conductance of a homogeneous ferromagnet to the Berry phase acquired by a quasiparticle wave function upon traversing closed paths on the spin-split Fermi surface. The quantitative agreement between our theory and experimental data in both (In, Mn)As and (Ga, Mn)As systems suggests that this disorder independent contribution to the anomalous Hall conductivity dominates in diluted magnetic semiconductors. The success of this model for (III, Mn)V materials is unprecedented in the longstanding effort to understand origins of the anomalous Hall effect in itinerant ferromagnets.

... and more

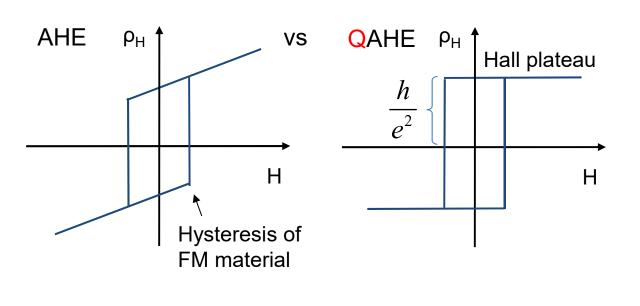


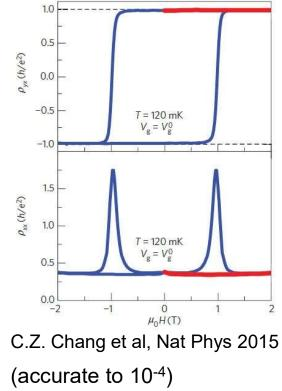
Karplus-Luttinger
mechanism:Mired in controversy from the start, it simmered for a long time
as an unsolved problem, but has now re-emerged as a topic with10

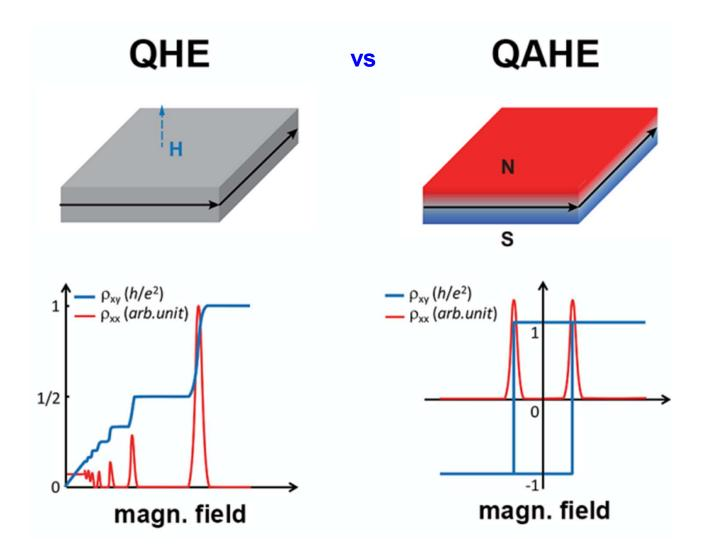
modern appeal. – Ong @ Princeton

Experimental Observation of the Quantum Anomalous Hall Effect in a Magnetic Topological Insulator

Cui-Zu Chang,^{1,2}* Jinsong Zhang,¹* Xiao Feng,^{1,2}* Jie Shen,²* Zuocheng Zhang,¹ Minghua Guo,¹ Kang Li,² Yunbo Ou,² Pang Wei,² Li-Li Wang,² Zhong-Qing Ji,² Yang Feng,¹ Shuaihua Ji,¹ Xi Chen,¹ Jinfeng Jia,¹ Xi Dai,² Zhong Fang,² Shou-Cheng Zhang,³ Ke He,²† Yayu Wang,¹† Li Lu,² Xu-Cun Ma,² Qi-Kun Xue¹† Science, 2013





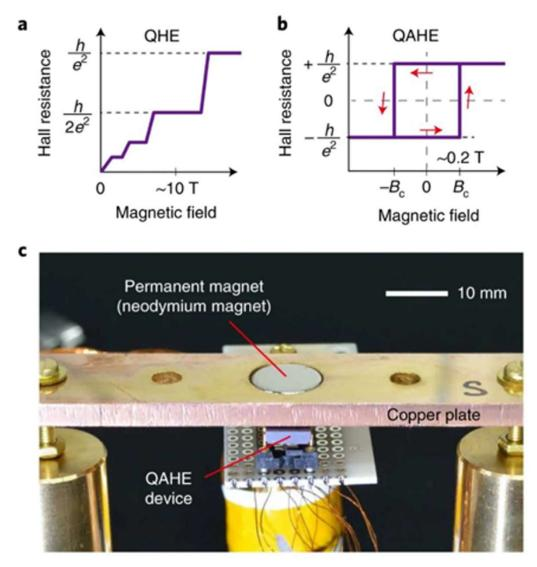


Quantum anomalous Hall effect

- Bi_2Te_3 theory (Yu et al, Science 2010)
- Bi₂Te₃ experiment (Chang et al, Nat Material 2015)
- manganese bismuth telluride (MnBi₂Te₄) (Deng et al, Science 2020)
- Twisted bilayer graphene (Serlin et al, Science 2020) **Orbital magnetism**
- MoTe₂/WSe₂ heterobilayers (Li et al, Nature 2021)
- $Cr_{1-x}(Bi_{1-y}Sb_y)_{2-x}Te_3$ (Okazaki et al, Nat Phys 2022)
- Twisted Bilayer MoTe₂ (Cai et al, Nature 2023)

. . .

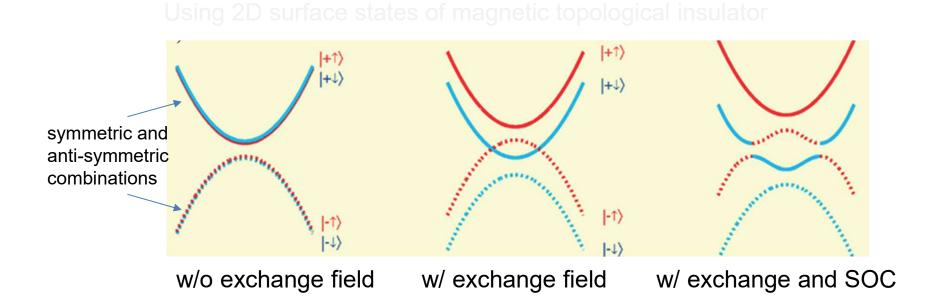




a precision of 10 parts per billion (mK)

- I. Quantum anomalous Hall effect
 - A. Qi-Wu-Zhang model
 - B. Edge state in Qi-Wu-Zhang model

• Engineering a topological band by level crossing (Qi-Wu-Zhang model, 2006; Yu et al, Science 2010)



A. Qi-Wu-Zhang model - a toy model of QAHE (2006)

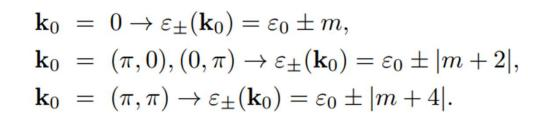
$$\begin{aligned} \mathsf{H}(\mathbf{k}) &= \mathsf{H}_0 + \mathsf{H}_m + \mathsf{H}_{so}, \qquad (1.1) \\ \mathsf{H}_0 &= \varepsilon_0(\mathbf{k}) + \\ t \left(\begin{array}{cc} 2 - \cos k_x a - \cos k_y a & 0 \\ 0 & -(2 - \cos k_x a - \cos k_y a) \end{array} \right), \\ \mathsf{H}_m &= m \left(\begin{array}{cc} 1 & 0 \\ 0 & -1 \end{array} \right), \\ \mathsf{H}_{so} &= \lambda \left(\begin{array}{cc} 0 & \sin k_x a - i \sin k_y a \\ \sin k_x a + i \sin k_y a & 0 \end{array} \right). \end{aligned}$$

Can be realized using ultracold fermions, see arXiv:2109.08885,

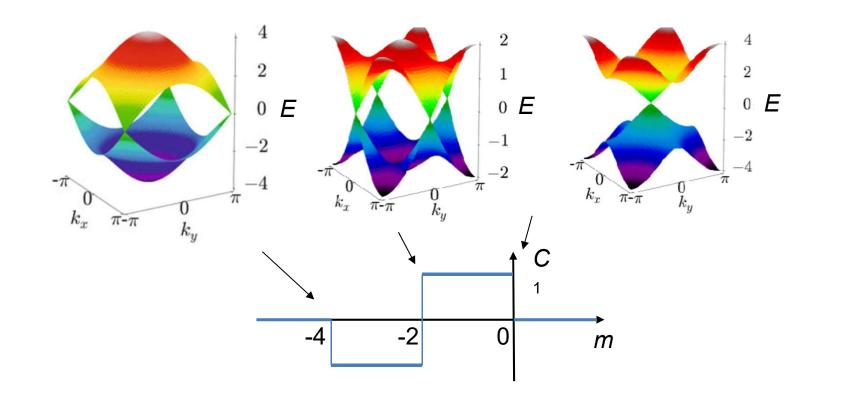
$$\mathsf{H}(\mathbf{k}) = \varepsilon_0(\mathbf{k}) + \mathbf{h}(\mathbf{k}) \cdot \boldsymbol{\sigma}, \qquad (1.2)$$

where

$$\mathbf{h}(\mathbf{k}) = \left(\lambda \sin k_x a, \lambda \sin k_y a, m + t \sum_{j=1}^2 (1 - \cos k_j a)\right).$$

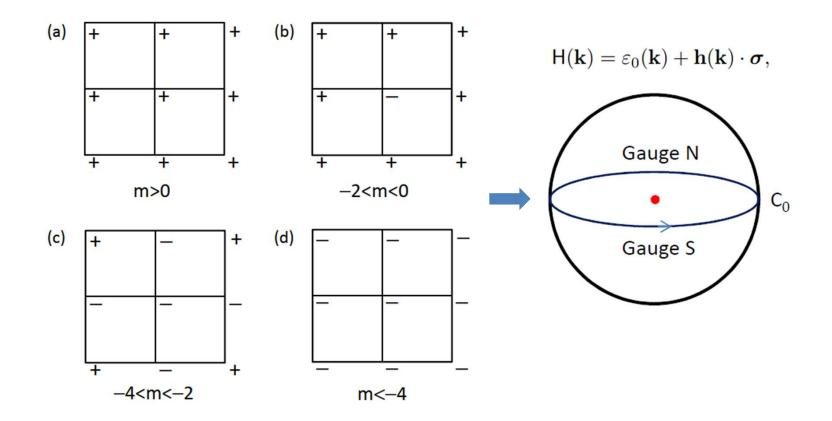


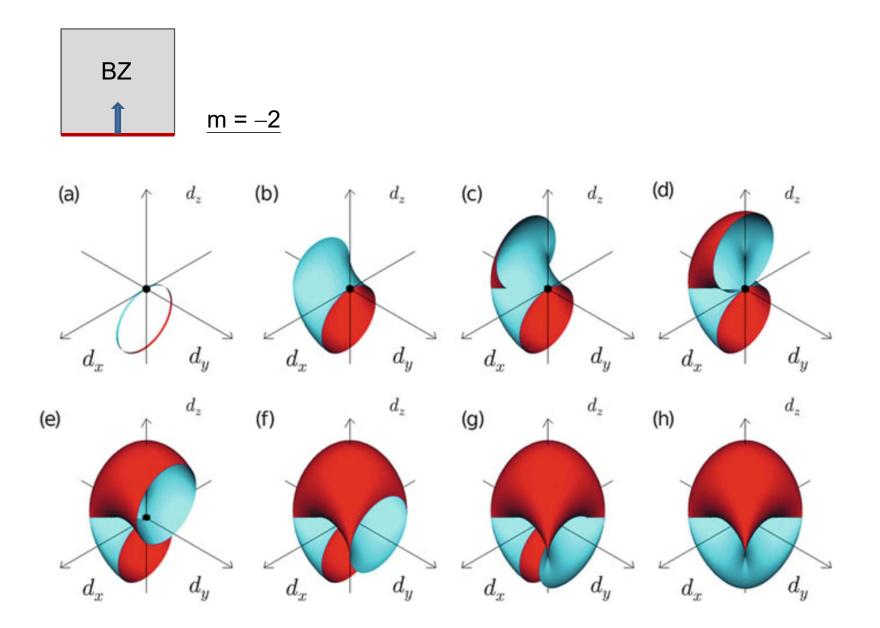
 $\varepsilon_{\pm}(\mathbf{k}) = \varepsilon_0(\mathbf{k}) \pm |\mathbf{h}(\mathbf{k})|$



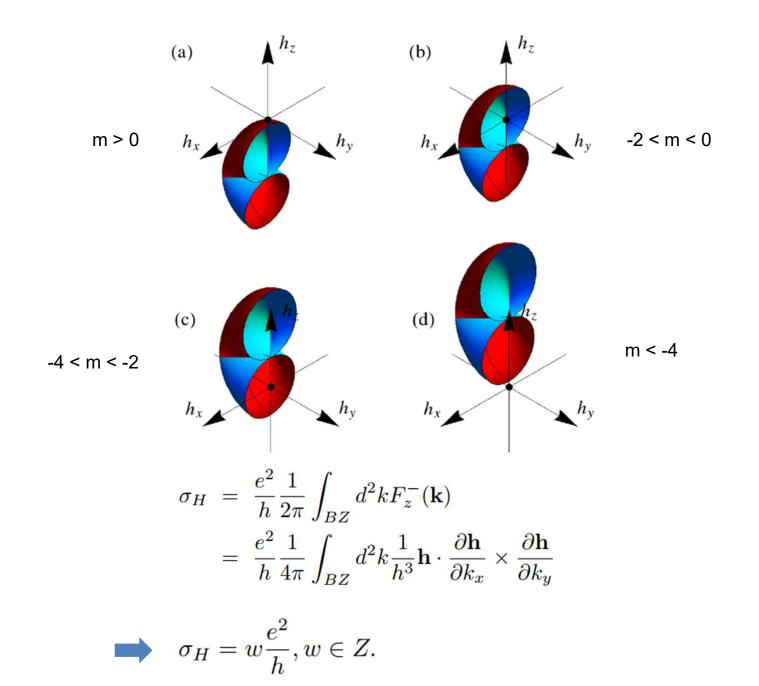
1) m > 0: $h_z(\mathbf{k}) > 0$ over the whole BZ. 2) -2 < m < 0: $h_z(\mathbf{k}) < 0$ near $\mathbf{k} = 0$. 3) -4 < m < -2: $h_z(\mathbf{k}) > 0$ near $\mathbf{k} = (\pi, \pi)$ (and its equivalent points). 4) $m < -4 + H_z(\mathbf{k}) < 0$ even the whole $\mathbf{P}Z$

4) m < -4: $H_z(\mathbf{k}) < 0$ over the whole BZ.



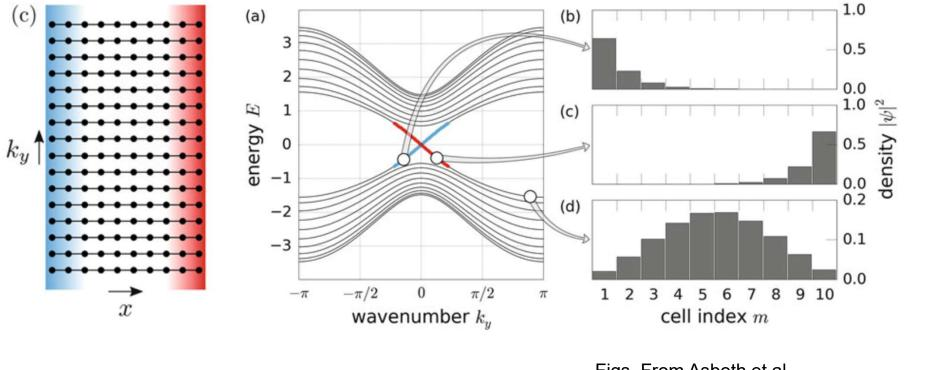


Figs. From Asboth et al, A short course on TI



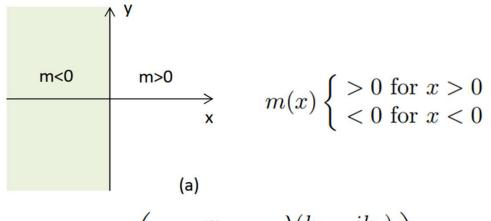
B. Edge state in Qi-Wu-Zhang model

Numerical calculation based on lattice QWZ model



Figs. From Asboth et al, A short course on TI

$$\begin{aligned} \mathsf{H}(\mathbf{k}) &= \mathsf{H}_0 + \mathsf{H}_m + \mathsf{H}_{so}, \qquad (1.1) \\ \mathsf{H}_0 &= \varepsilon_0(\mathbf{k}) + \\ t \left(\begin{array}{cc} 2 - \cos k_x a - \cos k_y a & 0 \\ 0 & -(2 - \cos k_x a - \cos k_y a) \end{array} \right), \\ \mathsf{H}_m &= m \left(\begin{array}{cc} 1 & 0 \\ 0 & -1 \end{array} \right), \\ \mathsf{H}_{so} &= \lambda \left(\begin{array}{cc} 0 & \sin k_x a - i \sin k_y a \\ \sin k_x a + i \sin k_y a & 0 \end{array} \right). \end{aligned}$$



Small k limit:

$$\mathsf{H}(\mathbf{k}) = \varepsilon_0 + \begin{pmatrix} m & \lambda(k_x - ik_y) \\ \lambda(k_x + ik_y) & -m \end{pmatrix} + O(k^2).$$

Re-quantize,

$$\begin{aligned} \mathsf{H}(\mathbf{p})\psi(x,y) &= \varepsilon\psi(x,y) \\ \psi(x,y) &= \phi_1(x)\phi_2(y) \qquad \phi_2(y) = e^{ik_y y} \\ \left(\begin{array}{c} m(x) & \frac{\lambda}{i} \left(\frac{\partial}{\partial x} + k_y\right) \\ \frac{\lambda}{i} \left(\frac{\partial}{\partial x} - k_y\right) & -m(x) \end{array}\right) \phi_1(x) &= \varepsilon_e(k_y)\phi_1(x) \end{aligned}$$

$$\Rightarrow \quad \phi_1(x) &= e^{-\frac{1}{\lambda}\int_0^x dx'm(x')} \begin{pmatrix} a \\ b \end{pmatrix} \\ \text{It can be verified as an eigenstate with eigenvalue} \\ \varepsilon_e(k_y) &= \lambda k_y \text{ if } (a,b) = (1,i). \end{aligned}$$

$$\Rightarrow \quad \phi_1(x) = e^{-\frac{1}{\lambda}\int_0^x dx'm(x')} \begin{pmatrix} 1 \\ i \end{pmatrix} \\ \text{NOR}, \qquad m(x) \begin{cases} > 0 \text{ for } x < 0 \\ < 0 \text{ for } x > 0 \end{cases} \\ \phi_1(x) &= e^{\frac{1}{\lambda}\int_0^x dx'm(x')} \begin{pmatrix} 1 \\ -i \end{pmatrix} \end{aligned}$$

$$(b)$$